



CLAMSHELL LABELING SYSTEMS

The high-speed clamshell labeler is a stand-alone, flexible, continuous motion machine designed for labeling clamshells or trays and renesting them with tray counting functionality for distribution.

Functional Design, Easy Access Construction

- Heavy-duty cold rolled welded steel frame made from 1-1/2" square mechanical tubing.
- Clear polycarbonate hinged upper guard doors and ABS black and stainless steel lower guards.
- Casters for mobility and adjustable foot pads.
- Hand wheels for ease of adjustments for product sizes changes and repeatability.

Product & Size Ranges

- Designed to handle a full range of hinged square or rectangle plastic clamshells or trays.
- Minimum size: 3" x 3"
- Maximum size: 14" high x 18-1/2" width x 3" deep.

Features (Standard)

- Utilizes a three-arm, four stop patented secondary motion rotary placer for picking of product.
- 6' horizontal powered infeed magazine to stage product for labeling.
- 8' horizontal powered outfeed magazine with overhead guide belts to accumulate labeled product.
- Quick-change magazine faceplates sized per product with quick-change vacuum stem tooling.
- Two Universal SL2000 tamp style labelers are standard to apply a selfadhesive label on the lid and base of clamshells. They can be purchased separately or supplied by GPI.
- Allen Bradley Micrologix controller to monitor and control machine functions.
- Variable tray counter for each selection, changeable through HMI program.
- Becker vacuum pump with 1.2 HP

Options

- Additional quick-change faceplates and quick change stem tooling for multiple product sizes for quick, repeatable changeovers.
- Fully adjustable magazine faceplate to accommodate a range of product sizes.
- Other labeler brands can be integrated with this machine.

Specifications

Speed:

 Speeds up to 200 clamshells per minute depending upon product size and characteristics..

Product Configuration

 Single lane of clamshells or trays stacked on edge

Machine Models

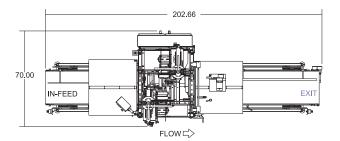
- Standard: Single Lane
- Custom: Dual lanes.

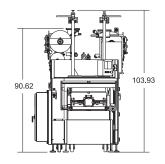
Electrical

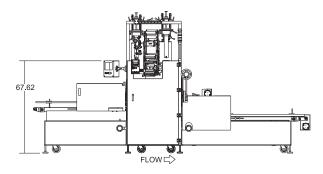
- Control Voltage: 24 VDC
- Supply Voltage: 230 VAC, Three Phase

Air Requirements

- 80 psi clean/dry air supply required (equivalent to class 3 or better).
- CFM dependent on vacuum system specified.









Graphic Packaging International 975 3rd Street Southwest Crosby, MN 56441 (888) 800-6861 Please visit our website at www.graphicpkg.com for more information.